
Bevelled LED Pockets'


Supplied - LED Pocket Only Not Supplied - All necessary cables and transformers Designed to allow clients to replace or extend their current display






Guide:


- 1. Wattage is given for each type of LED pocket
- 2. Never overload your transformer!
- 3. If you have a transformer that allows 120W Then, never exceed pockets over 100W
- 4. This allows a friendly 20W to avoid transformer burn outs






Bevelled LED Pockets'


Supplied - LED Pocket Only Not Supplied - All necessary cables and transformers Designed to allow clients to replace or extend their current display





Guide:


- 1. Wattage is given for each type of LED pocket
- 2. Never overload your transformer!
- 3. If you have a transformer that allows 120W Then, never exceed pockets over 100W
- 4. This allows a friendly 20W to avoid transformer burn outs






Bevelled LED Pockets'

Supplied - LED Pocket Only Not Supplied - All necessary cables and transformers Designed to allow clients to replace or extend their current display





Guide:

- 1. Wattage is given for each type of LED pocket
- 2. Never overload your transformer!
- 3. If you have a transformer that allows 120W Then, never exceed pockets over 100W
- 4. This allows a friendly 20W to avoid transformer burn outs

